SECTION C

### QUESTION 4

Nontobeko had been walking in the desert, without water, for two days, when she suddenly heard a sound behind her. She turned her head and saw a snake coming, towards her. She became scared and turned around to run away. As she was running, she tripped and fell.

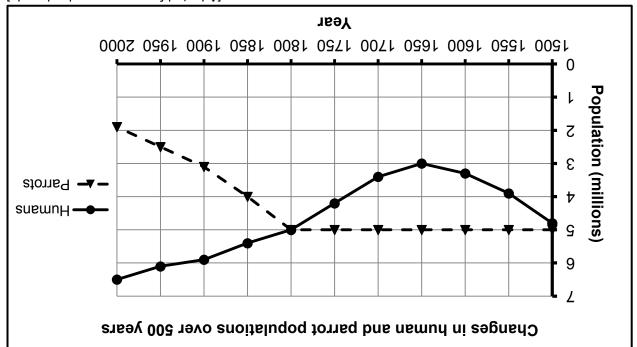
Describe how her body regulated water content during the two days and describe how her balance would have been restored after she fell down.

Content: (17) Synthesis: (3) (20)

**NOTE:** NO marks will be awarded for answers in the form of flow charts, tables or diagrams.

TOTAL SECTION C: 20 GRAND TOTAL: 150

500 years. population of parrots (a type of bird) in a certain country over a period of The graph below shows the changes in the human population and the



[Adapted from www.people.eku.edu]

Describe how the excessive use of fertilisers by farmers impacts on the (6) (2)population would be affected. explain how the organisms that feed mainly on the parrot If the current rate of decrease in the parrot population continues, 3.4.4 (<del>1</del>) Suggest TWO reasons for the trend described in QUESTION 3.4.2. 5.4.3 (2) population and the parrot population since 1800. Describe the difference in the trends between the human 3.4.2 (1) When was the human population at 3 million? 1.4.8

[07] (9)quality of water. 3.5

08 **TOTAL SECTION B:** 

NSC

3.2.3 Some clinics have half-size charts that must be read at a distance of 3 m instead of 6 m.

Describe the process that occurs in the eye to ensure that the letters of the chart are in focus at 3 m.

3.3 Read the extract below.

### TONS OF FOOD THROWN AWAY EACH YEAR

In South Africa about 9 million tons of food per year is thrown away as waste, whilst around 13,8 million South Africans are food insecure. The drought that is currently affecting the country is expected to increase the number of food-insecure. South Africans. This food wastage costs the economy of South Africa about R60 billion each year.

The table below shows food groups with their wastage costs.

Wastage costs (billion rands)	Food group
23	Fruit and vegetables
<b>۷</b> ۱	Meat
8	Seafood
12	Others

The highest volume of waste occurs when the food is transported, especially over long distances. Packaging and processing accounts for the second highest volume of waste.

[0105 /	Februari	1	'ക6⊬	MANI	auı	IIIOII r	naiden∀l	ı
rakoc,		r	υN	,,,o	947	~~~~ <del>,</del> ,	10 400 P V I	

(4)	Explain TWO ways in which the drought is expected to increase the number of food-insecure South Africans.	4.8.8
(2)	What percentage does seafood contribute to the total food wastage cost in South Africa? Show ALL your calculations.	8.8.8
(S)	Suggest TWO ways in which shopkeepers can reduce the amount of food going to waste.	2.8.8
(2)	State TWO factors, according to the extract, that lead to the largest amount of food being wasted.	1.8.8

Please furn over

(01)

(4) (7)

.basu si visual acuity (ability to see clearly). The extract explains how a Snellen chart The diagram below represents a typical Snellen chart that is used to estimate

		*******
		10440117
9/9	8	DEFPOTEC
<b>G</b> ' <b>L</b> /9	L	FELOPED
6/9 71/9	9	EDECED BECLD
9 l/9	7	LPED
9,22/9	3	ZOL
08/9	7	ŁБ
09/9	l	$\Xi$
Visual acuity ratio	Line number	

the visual acuity in that specific eye. beginning at the top. The smallest row that can be read accurately indicates chart. One eye is covered and he/she reads the letters of each row out loud, A person, whose visual acuity is being tested, stands 6 m away from the

smallest line that a person with normal acuity can read at a distance of 6 m. Visual acuity is expressed as a ratio and the line designated 6/6 is the

patterns, arrangements and sizes. licence, special equipment is used that can present the letters in different When a person is having his/her visual acuity tested to obtain a driver's

[Adapted from www.wikipedia.org]

Snellen chart. A person is only able to read accurately to the end of line 5 on the 1.2.8

(1) What is his/her visual acuity ratio?

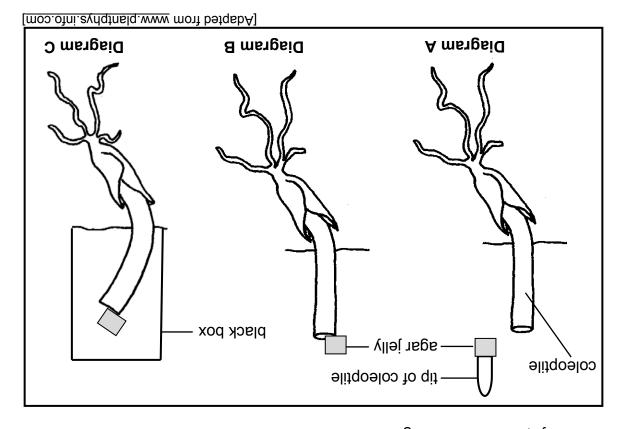
(2) testing eyesight for a driver's licence. different patterns, arrangements and sizes of letters, is used when Explain ONE reason why the special equipment, which can present 3.2.2

### **QUESTION 3**

3.1 An investigation was carried out to determine the effect of auxins on the growth of coleoptiles.

### The procedure was as follows:

- The tip of one coleoptile (young shoot) was removed and placed on a block of agar jelly, as shown in diagram A.
- After two hours the agar jelly was placed on the cut surface of the original coleoptile, as shown in diagram **B**.
- The coleoptile was covered with a black box and allowed to grow for two days, as shown in diagram **C**.



(S)	Describe a control for this investigation.	£.1.£
(4)	Describe what occurred in diagram <b>C</b> to cause the coleoptile to bend even though no light was present.	2.1.8
(2)	Explain why the tip of the coleoptile was placed on the agar jelly for two hours at the start of the investigation.	1.1.8

### A LINK BETWEEN CONCUSSION AND BRAIN DAMAGE

In 2002 a former American football player was found dead in his truck. The doctor who handled the autopsy discovered that the football player had severe brain damage and that his death was caused by repeated blows to the head or repeated concussions. He called this disorder chronic traumatic encephalopathy (CTE).

A more recent study was conducted which involved the brains of 165 people who played football at high school, college or professional level. The study found evidence of CTE in 131 of the brains.

[Adapted from www.wikipedia.org and www.theatlantic.com]

( <del>4</del> )	Explain TWO possible causes of high levels of TSH in the body.	
	2.6.2 A high level of TSH is detected in the human body.	
(1)	2.6.1 Where will you look for evidence to detect the levels of TSH and thyroxin in the human body?	
	TSH and thyroxin are both secretions of endocrine glands, namely the pituitary gland/hypophysis and the thyroid gland respectively.	9.2
(S) <b>(5)</b>	2.5.3 Explain why CTE does not usually affect essential life processes such as breathing or heart rate.	
(1)	2.5.2 State ONE way in which the brain is protected.	
(2)	State TWO possible symptoms of this disorder.	
	2.5.1 The part of the brain affected by CTE is the cerebrum.	

MESTERN CAPE

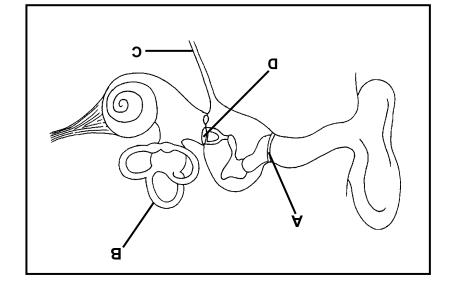
[07]

	(a) Describe how the shape of the graph would differ if ther	
8.8.2	The shape of the graph would differ if there were parental care.	
2.8.2	Give a reason for your answer to QUESTION 2.3.1.	(١)

Explain your answer to QUESTION 2.3.3(a).

The diagram below represents parts of the human ear.

were parental care.



2.4.1 Identify parts:

(q)

(a) **B**(b) **C**(c) **D**(c) **D**(1)
(c) **D**(1)
2.4.2 Explain how parts **A** and **D** together are adapted to amplify sound. (3)

2.4.3 State ONE advantage of the middle ear being filled with air. (1) (7)

(S)

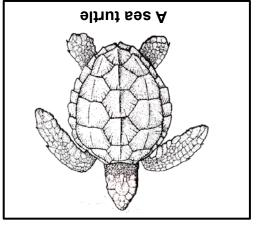
(1)

### Read the extract below.

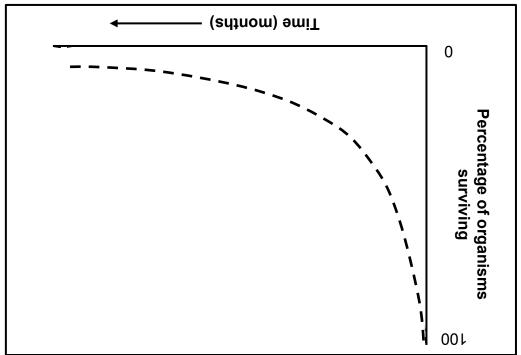
2.3

In a species of sea turtles (shown below), the females leave the water to lay their eggs in a nest on the beach. The female makes the nest by digging a hole with her hind legs. A female is known to lay about 100 or more eggs. After the eggs have been laid, the female covers the nest with sand to hide it from predators and leaves the eggs to incubate on their own.

It takes about two months for the hatchlings to emerge from the nest. The hatchlings must try to make it to the sea safely. Only about 10% of the hatchlings usually make it to the sea safely and survive to reproduce.



The graph below shows the percentage of survivors in a sea turtle population over a period of time.



[Adapted from https://bioweb.uwlax.edu]

2.3.1 Write down whether the type of reproduction in sea turtles is oviparous, viviparous or ovoviviparous.

Please turn over

(1)



An investigation was carried out to determine the effects of smoking during pregnancy on the baby's birth weight. Babies born weighing 2 499 g or less have a low birth weight.

The table below compares the percentage of babies with a low birth weight born to mothers who smoked with mothers who did not smoke in a certain city in 2009.

AL BIRTHS (%) IN 2009	BIRTH WEIGHT	
MOTHERS WHO DID	MOTHERS WHO	(GRAMS)
NOT SMOKE	SWOKED	
2,0	۷'0	000 l>
٤'0	6'0	1 000 l
l'l	2,2	1 200–1 666
3,5	۱,۲	2 000–2 <del>1</del> 66

[Nasyled from moni betaleh]

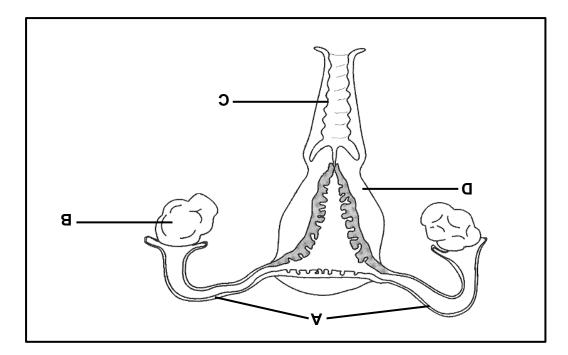
2.2.4	Describe how chemicals from cigarette smoke are able to reach the baby's blood from the mother's blood.	(2)
2.2.3	State a general conclusion for the investigation based on the data in the table.	(2)
2.2.2	Why were babies that weighed more than 2 500 g at birth not included in the investigation?	(1)
1.2.2	Draw a histogram to represent the percentage of births in each weight group born to mothers who smoked.	(9)

(LL)

### **SECTION B**

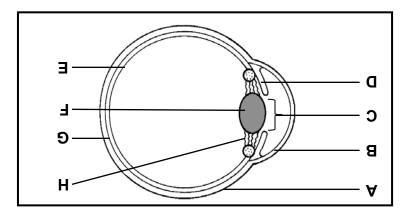
### **QUESTION 2**

2.1 The diagram below represents the human female reproductive system.



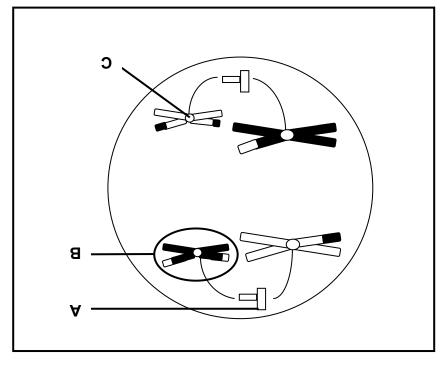
- 2.1.1 Identify part **C**. (1)
- 2.1.2 State ONE function of part **D**.
- 2.1.3 Name the hormone secreted by part **B** during the first week of the menstrual cycle.
- 2.1.4 State how the hormone named in QUESTION 2.1.3 influences part  ${\bf D}$ .
- 2.1.5 During tubal ligation, part A is surgically cut or tied.
- Explain how this procedure prevents pregnancy. (3)

1.5 The diagram below represents a section through a human eye.



- 1.5.1 Identify:
- $\mathbf{A}$  (s)
- (h) **a** (d)
- (r) (c)
- 1.5.2 Give the LETTER and NAME of the part that:
- (a) Regulates the amount of light entering the eye
- (b) Contains a dark pigment that absorbs excess light in the eye
- (c) Contains receptors sensitive to light (2) (9)
- TOTAL SECTION A: 50

The diagram below shows a phase of meiosis in an animal cell.



Identify: 1.4.1

4.1

human female?

۲.4.۱		v many chromosomes were there in the cell above before the	(1)
£.4.1	maM vods	ne the phase that follows the one represented in the diagram ve.	(1)
2.4.1	УŅИ	ch phase of meiosis is illustrated in the diagram above?	(1)
	(c)	c	(1)
	(q)	В	(1)
	(a)	A	(1)

What is the specific name given to meiosis when it takes place in a

(T)

2.4.1

3.2 Give the correct **biological term** for each of the following descriptions. Write only the term next to the question number (1.2.1 to 1.2.8) in the ANSWER BOOK.

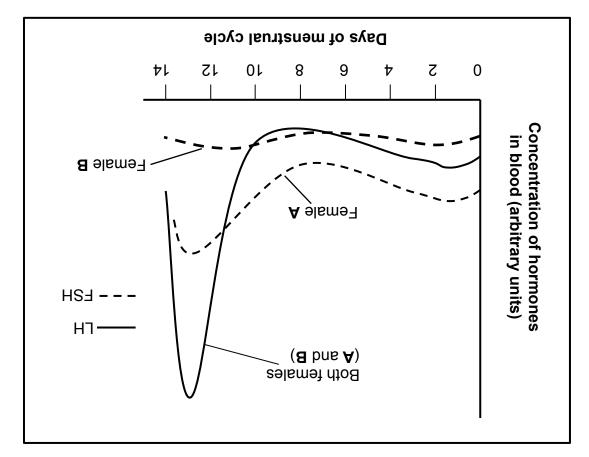
- 1.2.1 The diploid cell formed by the process of fertilisation
- 2.2.1 A fluid that protects the human embryo against injuries and large-scale temperature changes
- 1.2.3 A disorder of the nervous system that is characterised by the breakdown of the myelin sheath of neurons
- 1.2.4 A hormone produced by the pituitary gland/hypophysis that stimulates milk production in human females
- 1.2.5 Having access to enough food on a daily basis to ensure healthy living
- 1.2.6 A blood vessel in the umbilical cord that transports nutrients to the foetus
- 1.2.7 A part of the neuron that conducts impulses towards the cell body
- 1.2.8 A disease that results from the body's inability to produce insulin (8)  $(1 \times 8)$
- Indicate whether each of the statements in COLUMN I applies to A ONLY, BOLH A AND B or MONE of the items in COLUMN II. Write A only, both A and B, or none next to the question number (1.3.1 to 1.3.3) in the ANSWER BOOK.

СОГЛШИ ІІ		СОГЛШИ І	
HQA	:Α	The hormone that is in	1.8.1
Тһугохіп	:B	excess in a person that grows abnormally tall	
Sympathetic Parasympathetic	:A :8	The part of the autonomic nervous system that controls involuntary actions	S.E.1
nilsnerbA enoreteoblA	:A :8	A hormone that controls the salt content in a human body	£.£.1

 $(3) \qquad (2 \times \mathcal{E})$ 

E.1

QUESTIONS 1.1.9 AND 1.1.10 REFER TO THE GRAPH BELOW. THE GRAPH SHOWS THE CHANGES IN THE CONCENTRATION OF FIRST TWO WEEKS OF THE MENSTRUAL CYCLE.



1.1.9 Yeb no əfsluvo TOM lliw əlsməf dəidW 6.1.1

- A Female A, because the FSH levels are high
- B Female A, because the LH levels are too high on day 13
- Pemale **B**, because LH inhibits the development of a follicle
- D Female B, because a follicle did not develop in the ovary
- 1.1.10 Which ONE of the following statements is CORRECT regarding female A?
- A FSH increases on day 14 because the Graafian follicle is
- secreting progesterone.

  B FSH increases after day 9 as the pituitary gland/hypophysis is
- secreting progesterone.

  C FSH decreases after day 4 to ensure that implantation occurs.

  D FSH increases in the first two days to stimulate the
- FSH increases in the first two days to stimulate the development of a follicle. (10 x 2)

(02)

Please turn over

temperature by	
When Jane plays in the snow, her body maintains a constant core	٦.١.5

- A vasodilation and sweating.
- B vasoconstriction and shivering.
- C sweating and shivering.
- D vasoconstriction and vasodilation.

### 1.1.6 Which ONE of the following hormones prepares the human body to react to emergency situations?

- niluenl A
- B Aldosterone C Adrenalin
- D Growth hormone

### QUESTIONS 1.1.7 AND 1.1.8 REFER TO THE INVESTIGATION BELOW.

An investigation was carried out to determine the fertility levels of healthy males in different age groups.

Lye brocedure followed was as follows:

- 50 healthy males in each of the following age groups were asked to participate: 20–29, 30–39, 40–49, 50–59 and 60–69.
- Semen was collected from each of the males.

The number of active sperm cells present in the semen was counted for each man in each age group and averages were calculated.

1.1.7 Which ONE of the following is the dependent variable in the investigation?

- A Fitness levels of the males
- Age groups of the males
- Number of active sperm cells

1.1.8 Which ONE of the following variables was kept constant during this investigation?

- A Number of participants in each age group
- B Fertility levels of males in each age group
- O Number of active sperm cells

  D Age groups of the males

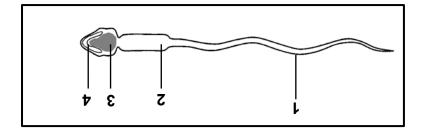
#### **SECTION A**

### QUESTION 1

Various options are provided as possible answers to the following questions. Write down the question number (1.1.1–1.1.10), choose the answer and make a cross (X) over the letter (A-D) of your choice in the ANSWER BOOK.

<b>&gt;</b> <	Э	В	A	11.1.1
			:3	IJAMAX3

- 1.1.1 After sperm cells have been produced in humans, they are stored in the ... until maturation.
- sinaq A
- B urethra C epididyn
- C epididymis
  D seminal vesicles
- 1.1.2 Which ONE of the following parts in the diagram of a sperm cell contains a haploid number of chromosomes?



- r A R
- C 3
- D **†**
- 1.1.3 Which ONE of the following plant hormones is responsible for the germination of seeds?
- A Growth hormone
- B Abscisic acid
- C Gibberellin
- nixuA a
- 1.1.4 The phase in meiosis in which individual centromeres split is

... pəlleo

- A anaphase I.
- B anaphase II.
- C metaphase I.
- Il metaphase II.

### **NOITAMAOANI GNA SNOITOURTENI**

Life Sciences/P1

Read the following instructions carefully before answering the questions.

- 1. Answer ALL the questions.
- 2. Write ALL the answers in the ANSWER BOOK.
- Start the answers to EACH question at the top of a NEW page.
- 4. Number the answers correctly according to the numbering system used in this question paper.
- Present your answers according to the instructions of each question.
- 6. Do ALL drawings in pencil and label them in blue or black ink.
- 7. Draw diagrams, tables or flow charts only when asked to do so.
- 8. The diagrams in this question paper are NOT necessarily drawn to scale.
- 9. Do NOT use graph paper.
- 10. You must use a non-programmable calculator, protractor and a compass, where necessary.

.11

Write neatly and legibly.



## basic education

Department: Department:



# NATIONAL SENIOR CERTIFICATE

**GRADE 12** 

LFSC.

**TILE SCIENCES DJ** 

FEBRUARY/MARCH 2017

MARKS: 150

TIME: 21/2 hours

This question paper consists of 18 pages.

# **WORNING SESSION**

